

Cambridge IGCSE[™]

GEOGRAPHY 0460/43


Paper 4 Alternative to Coursework

May/June 2022

INSERT 1 hour 30 minutes

INFORMATION

- This insert contains additional resources referred to in the questions.
- You may annotate this insert and use the blank spaces for planning. **Do not write your answers** on the insert.



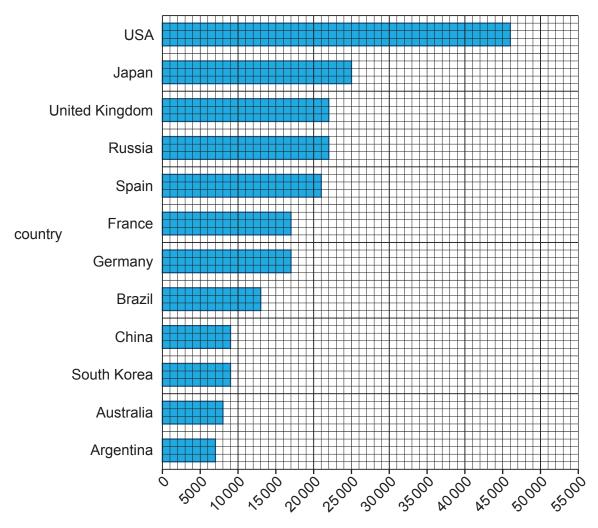
This document has 12 pages. Any blank pages are indicated.

DC (CJ/SG) 304217/5 © UCLES 2022

[Turn over

Fig. 1.1 for Question 1

Tourists coming to Rome during one month



number of international tourists

Fig. 1.2 for Question 1

Tourist questionnaire

We are doing a tourism survey as part of a following questions.	our Geography fieldwork. Please answer the					
1. Which country do you come from?						
2. Which attractions have you come to vi	sit in Rome? Tick (√) your answers.					
buildings of the Roman Empire	restaurants and nightclubs					
art galleries and museums	exclusive shopping centres					
religious buildings	musical and cultural performances					
art galleries and museums religious buildings fountains and public squares Do you think Rome is a tourist-friendly city? Tick (/) your decisions below. Yes No There is efficient and cheap public transport. The residents speak many languages. It has a clean environment. It has well-maintained attractions.						
3. Do you think Rome is a tourist-friendly	y city? Tick (✓) your decisions below.					
Yes	No					
There is efficient and cheap	public transport.					
The residents speak many la	nguages.					
It has a clean environment.						
It has well-maintained attra	ctions.					
It is accessible for people w	hich attractions have you come to visit in Rome? Tick (/) your answers. buildings of the Roman Empire					
It is easy to move around wi	Which attractions have you come to visit in Rome? Tick (/) your answers. buildings of the Roman Empire					
It has a low level of crime.						
There is a low risk of terror	rism.					
Thank you for your time						

Table 1.1 for Question 1

Comparison of two sets of data

country of origin of tourists	data from Fig. 1.1 shown as percentage (%)	results of students' questionnaire (%)
USA	21	18
Japan	12	16
UK	10	10
Russia	10	7
Spain	10	6
France	8	7
Germany	8	3
Brazil	6	4
China	4	7
South Korea	4	3
Australia	4	2
Argentina	3	4
India	0	6
Canada	0	3
Sweden	0	2
Mexico	0	1
Norway	0	1

Table 1.2 for question 1

Results of question 2 in the questionnaire

Which attractions have you come to visit in Rome?

	reason for visiting Rome	number of answers
	religious buildings	98
historical	fountains and public squares	96
buildings and areas	buildings of the Roman Empire	94
	art galleries and museums	72
	exclusive shopping centres	47
other	restaurants and nightclubs	43
attractions	parks and gardens	33
	musical and cultural performances	25

Table 1.3 for question 1

Results of question 3 in the questionnaire

Do you think Rome is a tourist-friendly city?

number of tourists replying YES		number of tourists replying NO
73	There is efficient and cheap public transport.	27
46	The residents speak many languages.	54
64	It has a clean environment.	36
78	It has well-maintained attractions.	22
55	It is accessible for people with disabilities.	45
43	It is easy to move around with areas free from vehicles.	57
62	It has a low level of crime.	38
33	There is a low risk of terrorism.	67

Fig. 2.1 for Question 2
Stevenson Screen



Fig. 2.2 for Question 2

Rain gauge



Fig. 2.3 for Question 2
Instrument used to measure temperature



Table 2.2 for Question 2

Students' temperature measurements

Madrid

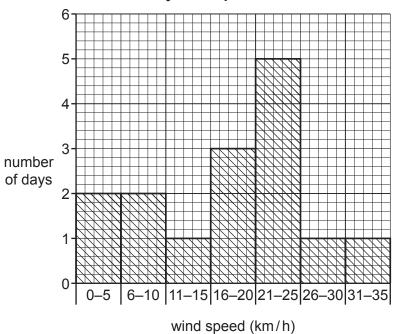
date in November	4	5	6	7	8	9	10	11	12	13	14	15	16	17	18
highest temperature °C	23	22	22	22	21	18	17	12	14	13	15	10	11	12	12
lowest temperature °C	17	15	15	15	16	15	13	9	7	6	10	8	6	7	6

Naples

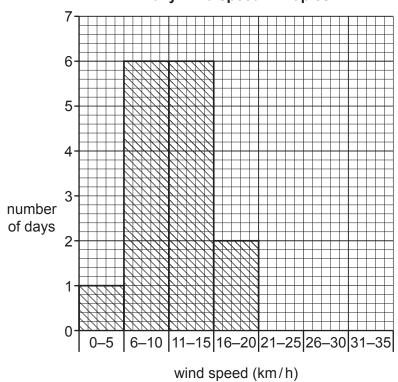
date in November	4	5	6	7	8	9	10	11	12	13	14	15	16	17	18
highest temperature °C	24	22	20	19	19	18	21	20	20	22	18	20	20	19	17
lowest temperature °C	15	12	15	12	9	10	15	17	9	17	13	13	12	9	7

Fig. 2.8 for Question 2

Daily wind speed in Madrid



Daily wind speed in Naples



BLANK PAGE

BLANK PAGE

The boundaries and names shown, the designations used and the presentation of material on any maps contained in this question paper/insert do not imply official endorsement or acceptance by Cambridge Assessment International Education concerning the legal status of any country, territory, or area or any of its authorities, or of the delimitation of its frontiers or boundaries.

Permission to reproduce items where third-party owned material protected by copyright is included has been sought and cleared where possible. Every reasonable effort has been made by the publisher (UCLES) to trace copyright holders, but if any items requiring clearance have unwittingly been included, the publisher will be pleased to make amends at the earliest possible opportunity.

To avoid the issue of disclosure of answer-related information to candidates, all copyright acknowledgements are reproduced online in the Cambridge Assessment International Education Copyright Acknowledgements Booklet. This is produced for each series of examinations and is freely available to download at www.cambridgeinternational.org after the live examination series.

Cambridge Assessment International Education is part of Cambridge Assessment. Cambridge Assessment is the brand name of the University of Cambridge Local Examinations Syndicate (UCLES), which is a department of the University of Cambridge.

© UCLES 2022